State of the Refugee Program

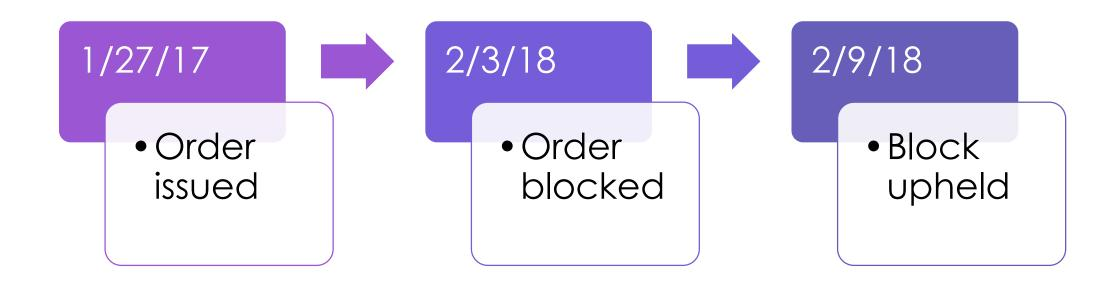
Jill Grumbine, BSN, RN

Federal Fiscal Year 2017 (October 2016-September 2017)

- Presidential Determination
 - -Signed September 28, 2016
 - -110,000



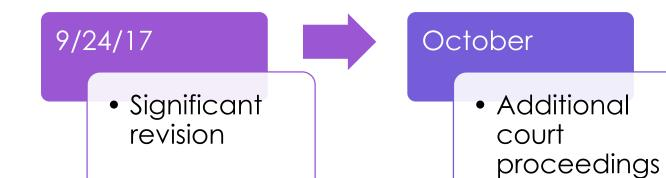
First Executive Order



Second Executive Order



Third Executive Order



• Supreme

Court

December

Arrivals for Federal Fiscal Year 2017

Refugee Admissions for the US

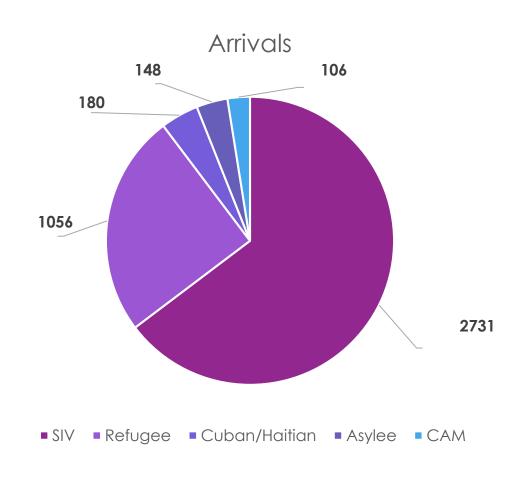
Original Proposal

Actual Arrivals



Virginia 4,223

Arrivals by Visa Type



Arrivals by Country of Origin

Federal Fiscal Year 2017 (October 2016-September 2017)

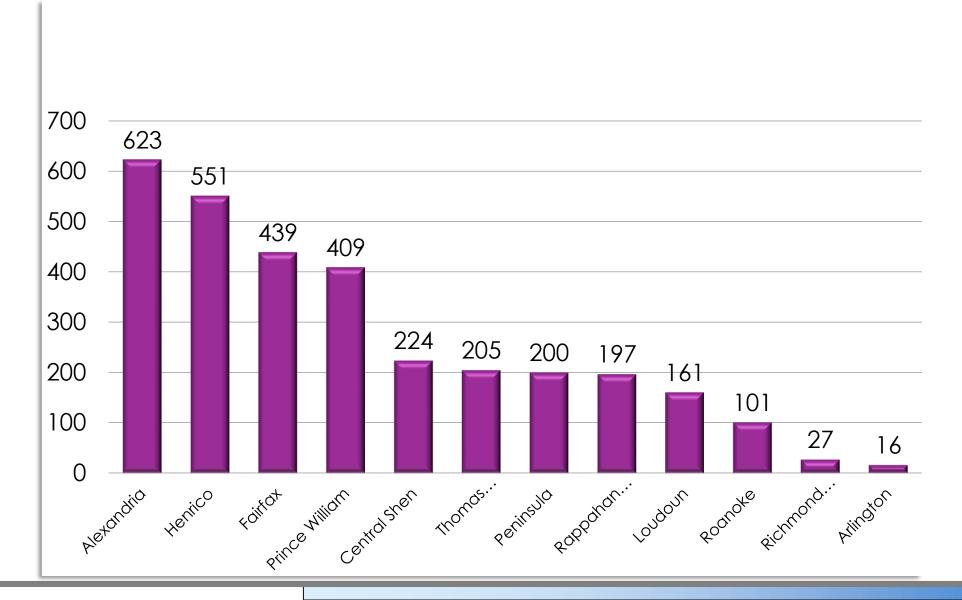
- Afghanistan (2776) 65%
- **Iraq** (291) 7%
- Dem. Rep. Congo (183) 4%
- Syria (133) 3%
- Bhutan (93) 2%

Total Arrivals FFY17 = 4,223

Numbers are according to ONS data



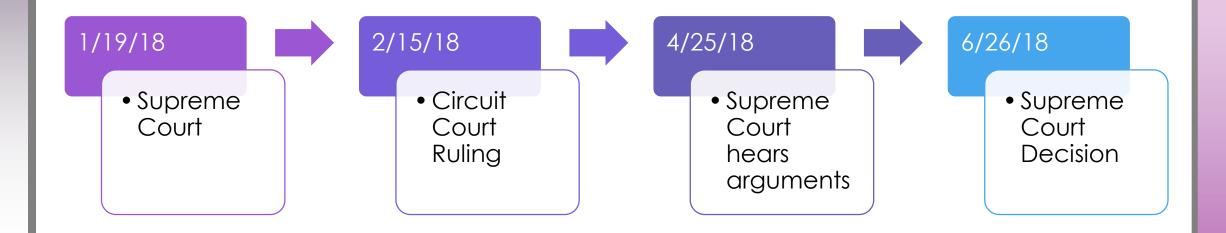
Health Screenings by District (FFY 2017)



Federal Fiscal Year 2018 (October 2017-September 2018)

- Presidential Determination
 - -Signed September 29, 2017
 - -45,000

Third Executive Order continued



Current Arrivals

US

19,899

- 37% of last year's total
- 44% of expected arrivals for this year

Virginia

1,569

37% of last year's total

~63% of expected arrivals for this year



Low Numbers

Decreased Funding

Resettlement Offices Closing

Consequences

What happens next?



Questions



References

• https://www.usatoday.com/story/news/politics/2018/04/25/trump-travel-ban-timeline-supreme-court/547530002/

 https://obamawhitehouse.archives.gov/the-pressoffice/2016/09/28/presidential-determination-refugee-admissions-fiscalyear-2017

 https://www.federalregister.gov/documents/2017/10/23/2017-23140/presidential-determination-on-refugee-admissions-for-fiscal-year-2018